

Rosenheim, 01.06.2019

# Information über gesellschaftsrechtliche Änderung Information about change in corporate legal status

Zum 1. Juni 2019 wurde das Geschäftsfeld "Broadcast" der KATHREIN SE (vormals KATHREIN-Werke KG) auf die KATHREIN Broadcast GmbH übertragen.

Die neuen Firmendaten lauten ab 01.06.2019 wie folgt:

KATHREIN Broadcast GmbH Ing.-Anton-Kathrein-Str. 1 - 7 83101 Rohrdorf, Deutschland

Steuer Nr.: 156/117/31113 UST-Ident-Nr.: DE 323 189 785

Handelsregister Traunstein: HRB 27745

E-Mail: <u>broadcast@kathrein.de</u> www.kathrein-bca.com

\_\_\_\_\_

As of 1st June 2019, KATHREIN SE's (formerly KATHREIN-Werke KG) business unit "BROADCAST" has been transferred to KATHREIN Broadcast GmbH.

From 1st June 2019, the new company data are:

KATHREIN Broadcast GmbH Ing.-Anton-Kathrein-Str. 1 - 7 83101 Rohrdorf, Germany

Tax Payer's ID No.: 156/117/31113 VAT Reg. No.: DE 323 189 785

**Commercial Register Traunstein: HRB 27745** 

E-Mail: <a href="mailto:broadcast@kathrein.de">broadcast@kathrein.de</a> www.kathrein-bca.com

## **Panel Antenna**

#### 174-230 MHz

KATHREIN Antennen · Electronic

**Polarization** 

Н

Especially suitable for square masts.

Order No.	<b>600261</b> K523357	<b>601940</b> K523358	710747
Input	7-16 female	7/8" EIA flange	13-30 female
Max. power	2 kW	3 kW	5 kW
Frequency range	174 – 230 MHz		
VSWR	< 1.1		
Gain (at mid-band)	11 dBd		
Impedance	50 Ω		
Polarization	Horizontal		
Weight	60 kg		
Wind load (at 160 km/h)		Frontal: 1625 N Lateral: 875 N	•
Max. wind velocity	225 km/h		

Material: Hot-dip galvanized steel.

Weather protection: Fiberglass.

Mounting: By means of the pair of hot-dip galvanized steel

K611601 to pipes of 77 mm  $\varnothing$ K611602 to pipes of 60 – 125 mm  $\varnothing$ 

(please order separately).

Further mounting hardware and mounting dimensions upon request.

Grounding: Via mounting parts.

Antenna without mounting clamps. Scope of supply:


Ice protection: Even under severe icy conditions the antenna is

still functional due to its heavy-duty construction and the fiberglass covers for the feeding points.

Combinations: The antenna is especially suitable as a

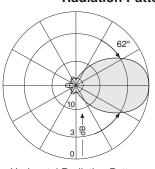
component in arrays to achieve various radiation

patterns. Particularly for square masts.

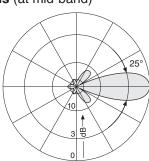


A: 2800 mm B: 1300 mm C: 415 mm

### Radiation Patterns (at mid-band)



Horizontal Radiation Pattern



Vertical Radiation Pattern

#### Please note:

As a result of more stringent legal regulations and judgements regarding product liability, we are obliged to point out certain risks that may arise when products are used under extraordinary operating conditions.

The mechanical design is based on the environmental conditions as stipulated in ETS 300 019-1-4 and thereby respects the static mechanical load imposed on an antenna by wind at maximum velocity.

Extraordinary operating conditions, such as heavy icing or exceptional dynamic stress (e.g. strain caused by oscillating support structures), may result in the breakage of an antenna or even cause it to fall to the ground.

Cylindrical bodies can show crosswind response, which can cause the supporting structure to oscillate and to be damaged. Prismatic bodies, even with non-circular cross-section can show crosswind response, which can cause the supporting structure to oscillate (see EN 1991-1-4 or EN 1993-3-1).

These facts must be considered during the site planning process.

The maximum wind velocities listed should be understood in the sense of working values according to DIN and EN standards. These values include a safety factor (1.5) below the ultimate limit state (elastic limit or permanent deformation). For these wind velocities we guarantee the mechanical safety and the electrical integrity of our antennas.

The installation team must be properly qualified and also be familiar with the relevant national safety regulations.

The details given in our data sheets have to be followed carefully when installing the antennas and accessories.

The limits for the coupling torque of RF-connectors, recommended by the connector manufacturers must be obeyed.

Any previous datasheet issues have now become invalid.

Our quality assurance system and our environmental management system apply to the entire company and are certified by TÜV according to EN ISO 9001 and EN ISO 14001.



936.4508 Subject to alteration